

# High performance drilling with light weight body





# High pow

#### **Work amount**

depth 600mm / BL4040 / on full battery charge / low speed mode

ø150mm

about 100 holes

ø200mm

about 65 holes



### **Reversing switch**



enables to extract, in reverse rotation mode, an auger bit jammed in soil with high resistance like clay soil.





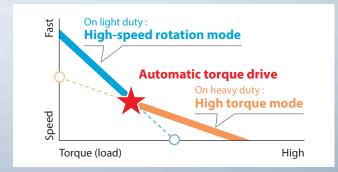
#### **Torque limiter**

The torque limiter will actuate when a certain torque level is reached at the low speed setting. The motor will disengage from the output shaft. When this happens, the drill bit will stop turning.



#### **Automatic torque Drive Technology**

automatically changes the drilling speed according to load conditions for an optimum operation



#### For larger holes











# er similar to 36cc engine product









40Vmax mechanism movie



This movie was filmed in Japan. Models and specs may vary by country.



#### Portable Power Pack

Powered by up to four 18V LXT batteries



#### **PDC1200**

Powered by 36V-40Vmax built-in battery





#### Adapter set (40Vmax)

Part No. 191N62-4









#### Accessories

#### Earth auger drill bit

Length: 800mm

ø150







### Blade for earth auger bit

Changing blade for Earth auger drill bit





ø150 mm

ø200



Part No.

E-07646

Part No.

E-07652







## **Extension bar**

Part No. E-07325



## Pin for earth auger drill

Part No. E-07331





#### Handle set

Part No. 191P11-3

includes a bar which receives reaction force and an auxiliary handle, and helps the user drill holes in the ground easier.



### Charging Time

40 Vision	DC40RA	DC40RC
<b>BL4020</b> 2.0Ah	22 min	30 min
*1 <b>BL4025</b> 2.5Ah	28 <sub>min</sub>	38 min
*1 <b>BL4040</b> 4.0Ah	45 min	67 min
*1 <b>BL4050F</b> 5.0Ah	50 min	85 min

East Charging

### **Cordless Earth Auger**

Wariable Speed













**DG001G** 

Capacity No Load Speed (RPM) Max Fastening Torque

Vibration Level Sound Pressure Level

Sound Power Level Dimensions (L x W x H)

Sandy Soil: 200 mm Clay Soil: 150 mm High / Low: 0 - 1,500 / 0 - 400 High: 55 N·m (487 in.lbs.) Low: 136 N·m (1,210 in.lbs.) 2.5 m/s<sup>2</sup> or less 84 dB(A) 95 dB(A) w/BL4050F: 863 x 605 x 199 mm (34 x 23-3/4 x 7-7/8") w/ BL4040: 842 x 605 x 199 mm (33-1/4 x 23-3/4 x 7-7/8) w/BL4020 / BL4025: 836 x 605 x 199 mm (33 x 23-3/4 x 7-7/8") 7.2 - 8.1 kg (15.9 - 17.9 lbs.)

Standard Equipment: Chuck Key, Hex Wrench, Adapter, Battery, Charger

The weight may differ depending on the attachment(s), including the battery cartridge. The lightest and heaviest combination, according to EPTA-Procedure 01/2014, are shown in the table. Items of standard equipment and specifications may vary by country or area.

## Makita Corporation

<sup>\*1</sup> Recommended battery