

142-VH03N


IGM Vacuum Clamp *Operationg instructions*



Distributor:

IGM nástroje a stroje s.r.o. Ke Kopanině 560, 252 67, Tuchoměřice

Czech Republic, EU Phone: +420 220 950 910 E-mail: sales@igmtools.com Website: www.igmtools.com



Operating instructions EN

Dear Customer!

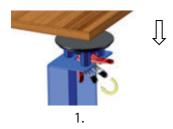
Read instruction manual before operation and follow the safety rules.

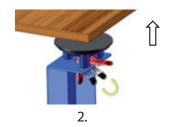
IMPORTANT NOTE DURING OPERATION

- The suction force and the suction period of time might be affected by the smoothness and the flatness of the board as well as the dust on it.
- Only used on flat and with no defect surface.
- Always keep operation manual together with the tools.
- Always pay attention and precaution to the potential of losing suction which may result danger circumstance.
- During storage, make sure no item which may cause deformation to the suction device exits or interferes to vacuum clamps.
- Before operation, make sure the workpiece is stationed stably.
- With bigger panel, multiple vacuum Kits are required for stable operation and to avoid falling of work piece due to loss of suction.

OPERATION

- 1. Press wrench of the vacuum clamp perpendicular to the surface of workpiece for suction.
- 2. Release suction by pushing the wrench horizontally to the surface of the workpiece.





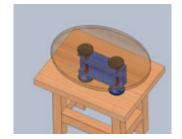
FIXING WAY FOR VACUUM KIT



1. Fix with C clamp



2. Fix with screw



3. Fix with vacuum suckers

- Clean the sucker before paste the rubber mat.
- Remove the sticker and lay on the table.
- Put the sucker over the rubber mat.
- Make sure the rubber mat is tightly on the sucker.



Fig.1

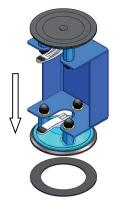
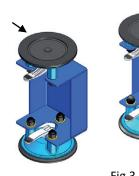
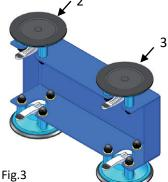


Fig.2

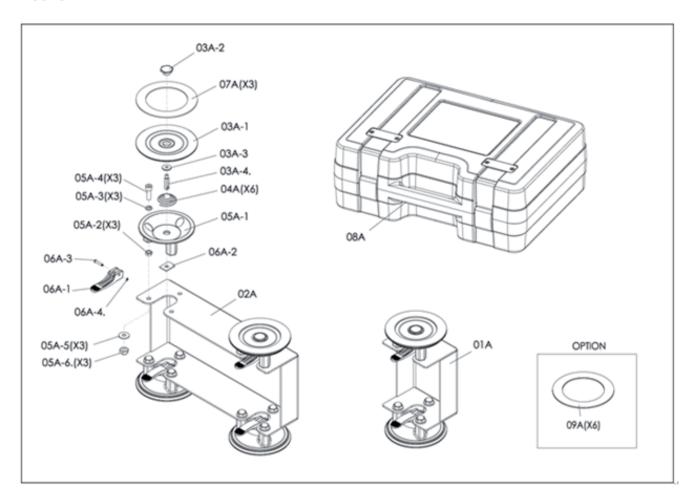






Operating instructions EN

EXPLODED VIEW



PARTS LIST

Part No.	Code No.	Description	QTY
01A	G110213	VACUUM KIT	1
02A	G110214	VACUUM KIT	1
03A	03A	SUCKER SET	6
03A-1	U210038	SUCKER	1
03A-2	G080015	NUT	1
03A-3	N015707	FLAT WASHER 1/4"	1
03A-4	G340023	SCREW	1
04A	N940002	COMP.SPRING	6
05A	05A	VACUUM KIT BASE SET	6
05A-1	C020102	VACUUM KIT BASE	1
05A-2	N11008R-002	NUT	3
05A-3	N030008	SPRING WASHER	3
05A-4	S900825	ROUND HEAD HEX SCREW	3
05A-S	N015822	WASHER	3
05A-6.	N130008R-001	HEX SCREW	3
06A	06A	WRENCH SET	6
06A-1	U010163	WRENCH	1
06A-2	G330003	SPACER	1
06A-3	G020090	PIN	1
06A-4	N530003	ECUP	1
07A	U210034	RUBBER MAT	3
08A	U010232	TOOL BOX	1
09A	U210034	RUBBER MAT	6